MARKET WRAP

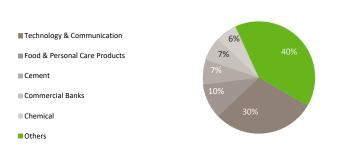


KSE-100 Index		KSE-All Index		KSE-30 Index		KMI-30 Index		KMI-All Index		
	203 mn	▼ -0.21%	1,150 mn	▼ -0.15%	84 mn	▼ -0.12%	74 mn	▼ -0.30%	412 mn	▼ -0.19%
	121,971.0	-254.35	76,217.23	-117.46	36,912.95	-43.14	179,918.4	-548.10	52,207.51	-100.98

Market Summary

The stock market on Tuesday remained positive in the first half of the day. However, all of its earlier gains were eroded in the second half and concluded the session in the red zone amid profit taking by the investors. The Benchmark KSE-100 index made an intra-day high and low at 122,891.61 (666.26 points) and 121,815.38 (-409.97 points) respectively while closed at 121,971.04 by losing 254.31 points. PKR in today's interbank depreciated by Rs 0.4506 against USD and closed at Rs283.4145. The value of shares traded during the day was Rs27.956 billion. Market capitalization stood at around Rs14.778 trillion. Overall, trading volumes for the day decreased to 1149.99 million shares compared with Monday tally of 1221.64 million. WTL was the volume leader with 239.8 million shares, losing Rs0.01 to close at Rs1.61. It was followed by PASLNC with 97.5 million shares, losing Rs0.05 to close at Rs3.88 and SSGC with 49.9 million shares,gaining Rs1.54 to close at Rs44.82.

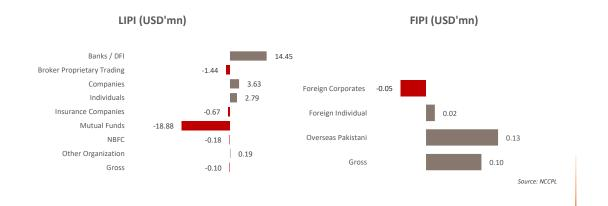




Source: PSX



Source: PSX



PORTFOLIO INVESTMENTS (SECTOR WISE)



(USD' mn)

		Cement	Banks	Fertilizer	Food	E&P	ОМС	Power	Tech	Textile	Others	Gross
	Banks / DFI	-0.02	0.08	-0.41	-	0.12	-0.18	-0.04	-	0.22	0.24	0.01
	Broker Proprietary Trading	-0.49	0.08	0.01	-0.02	-1.08	0.25	-0.09	0.11	-0.00	-0.21	-1.44
	Companies	0.32	-0.05	0.16	0.01	0.05	-0.10	-0.01	0.21	-0.05	0.25	0.81
LIPI	Individuals	0.73	-0.41	0.22	0.10	0.21	0.41	0.66	0.13	-0.34	1.08	2.79
Portfolio	Insurance Companies	-0.07	-0.14	-	0.00	-0.00	-0.00	-0.26	0.00	-0.04	-0.16	-0.67
	Mutual Funds	-0.88	-0.22	-0.10	-0.04	0.87	-0.29	-0.35	0.06	-0.08	-0.53	-1.57
	NBFC	-	0.03	-	-0.00	0.01	-0.00	-	-0.00	-	-0.21	-0.18
	Other Organization	0.14	0.09	0.04	-0.00	-0.01	-0.12	0.03	-0.18	0.01	0.16	0.15
	LIPI Total	-0.27	-0.52	-0.09	0.04	0.16	-0.04	-0.06	0.34	-0.28	0.61	-0.10

(USD' mn)

		Cement	Banks	Fertilizer	Food	E&P	ОМС	Power	Tech	Textile	Others	Gross
	Foreign Corporates	0.21	0.21 0.55 - -0.01 -0.19 -0.08 - -0.00 - 0.01 0.06 -0.02 0.09 -0.03 0.03 0.10	0.07	-0.34	0.12	-0.38	-0.05				
FIPI Portfolio	Foreign Individual	-	-0.00	-	0.00	-	0.01	-	0.01	-	-0.01	0.02
FOILIONO	Overseas Pakistani	0.06	-0.02	0.09	-0.03	0.03	0.10	-0.01	-0.01	0.17	-0.23	0.13
	Total	0.27	0.52	0.09	-0.04	-0.16	0.04	0.06	-0.34	0.28	-0.61	0.10

Source: NCCPL

INSIDER TRANSACTIONS

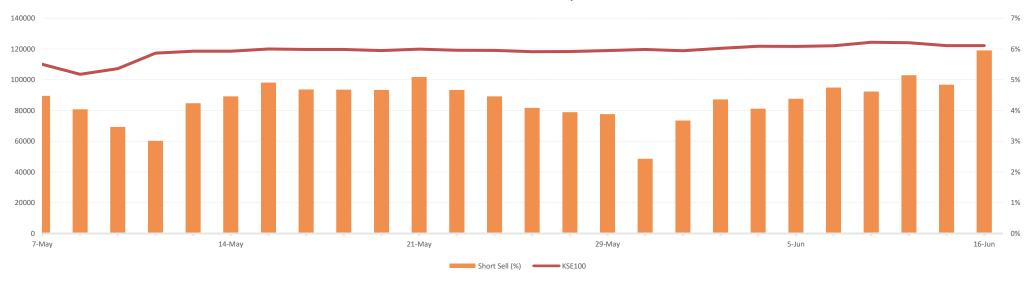


Sr. No.	Transaction Date	Symbol	Insider Name	Designation	Buy	Sell	Avg. Rate	Net Shares	Net Value
1	06/Jun/25	GEMBCEM	Nabeel Anjum Malik	Executive Director	2,500	-	9.40	2,500	23,650
2	13/Jun/25	ILP	Tariq Rashid Malik	Executive	-	200,000	60.71	-200,000	-12,142,000
3	13/Jun/25	PTL	Mian Faisal Iftikhar	Executive Director	-	27,900	40.41	-27,900	-1,125,757

FUTURES OPEN INTEREST



KSE-100 VS % Short Sell Of Total Open Interest



Monday, June 16, 2025

Top 10 Short Sold Scrips	Short Sell Volume ('000)	% Of Open Interest	% Of Free Float	Last Day Short Sell Vol. ('000)	Change (%)
LOTCHEM-JUN	447	86.61%	0.12%	452	1.1% ▼
EFERT-JUNB	514	67.63%	0.09%	517	0.6% ▼
ATRL-JUN	564	51.42%	1.32%	546	3.2% ▲
INIL-JUN	108	34.62%	0.18%	111	2.7% ▼
SNGP-JUNB	828	33.01%	0.29%	738	12.1% ▲
FLYNG-JUN	1,927	28.65%	1.85%	1,914	0.7% ▲
HBL-JUNB	327	21.70%	0.06%	375	12.9% ▼
PIAHCLA-JUN	6,317	20.94%	3.34%	5,934	6.5% ▲
MLCF-JUN	2,067	19.15%	0.44%	1,869	10.6% ▲
DCL-JUN	2,309	17.26%	1.91%	1,324	74.3% ▲

DISCLAIMER

This report has been prepared by Abbasi & Company (Private) Limited and is provided for information purposes only. Under no circumstances, this is to be used or considered as an offer to sell or solicitation of any offer to buy. While reasonable care has been taken to ensure that the information contained therein is not untrue or misleading at the time of publication, we make no representation as to its accuracy or completeness and it should not be relied upon as such. From time to time, Abbasi & Company (Private) Limited and or any of its officers or directors may, as permitted by applicable laws, have a position, or otherwise be interested in any transaction, in any securities directly or indirectly subject of this report. This report is provided only for the information of professional advisers who are expected to make their own investment decisions without undue reliance on this report. Investments in capital markets are subject to market risk and Abbasi & Company (Private) Limited accepts no responsibility whatsoever for any direct or indirectly subject or new position, and needs of investors, who should seek further professional advice or rely upon their own judgment and account of the investment objectives, financial situation, and needs of investors, who should seek further professional advice or rely upon their own judgment and account of the investment objectives, financial situation, and needs of investors, who should seek further professional advice or rely upon their own judgment and account of the investment objectives, financial situation, and needs of investors, who should seek further professional advice or rely upon their own judgment and account of the investment objectives, financial situation, and needs of investors, who should seek further professional advice or rely upon their own judgment and account of the investment objectives, financial situation, and needs of investors, who should seek further professional advice or rely upon their own judgment and account of their report acceptance

VALIDITY OF THE PUBLICATION OR REPORT

The information may be subject to change without notice, its accuracy is not guaranteed, it may be incomplete or condensed and it may not contain all material information concerning the company, jurisdiction or financial instruments referred to in this report. The valuations, opinions, estimates, forecasts, ratings or risk assessments herein constitutes a judgment as of the date of this report and were based upon several estimates and assumptions and are inherently subject to significant uncertainties and contingencies. It can be expected that one or more of the estimates on which the valuations, opinions, estimates, forecasts, ratings or risk assessments were based will not materialize or will vary significantly from actual results. Therefore, the inclusion of the valuations, opinions, estimates, forecasts, ratings or risk assessments described herein is not to be relied upon as a representation and/or warranty by Abbasi & Company (Private) Limited and/or its other associated and affiliated companies, that:

- I. Such valuations, opinions, estimates, forecasts, ratings or risk assessments or their underlying assumptions will be achieved, and
- II. There is any assurance that future results or events will be consistent with any such valuations, opinions, estimates, forecasts, ratings or risk assessments stated therein

DEFINITION OF TERMS

TP	Target Price	DDM	Dividend Discount Model	FCF	Free Cash Flows
FCFE	Free Cash Flows to Equity	FCFF	Free Cash Flows to Firm	DCF	Discounted Cash Flows
PE	Price to Earnings Ratio	PB	Price to Book Ratio	BVPS	Book Value Per Share
EPS	Earnings Per Share	DPS	Dividend Per Share	ROE	Return of Equity
ROA	Return on Assets	SOTP	Sum of the Parts	JPB	Justified Price to Book

Ratings are updated to account for any development impacting the economy/sector/company, changes in analysts' assumptions or a combination of these factors.

VALUATION METHODOLOGY

To arrive at our Target Price, Abbasi & Company (Private) Limited uses different valuation methods which include:

- I. Discounted Cash Flow Model
- II. Dividend Discount Model
- III. Relative Valuation Model
- IV. Sum of Parts Valuation

PREPARED BY

Muhammad Umair Javed Phone: (+92) 42 38302028

Ext: 118

Email: umairjaved@abbasiandcompany.com

RESEARCH DEPARTMENT

6 - Shadman, Lahore Phone: (+92) 42 38302028; Ext: 116, 117 Email: research@abbasiandcompany.com web: www.abbasiandcompany.com

HEAD OFFICE

6 - Shadman, Lahore Phone: (+92) 42 38302028

Email: support@abbasiandcompany.com web: www.abbasiandcompany.com