MARKET WRAP

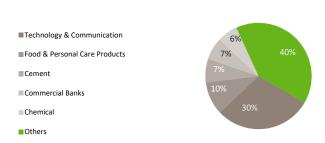


KSE-100 Index		KSE-All Index		KSE-30 Index		KMI-30 Index		KMI-All Index		
	172 mn	▼ -0.16%	318 mn	▼ -0.03%	94 mn	▼ -0.11%	102 mn	▲ 0.51%	213 mn	▲ 0.20%
	114,177.6	-178.74	71,009.16	-22.52	35,309.69	-37.50	173,005.5	871.92	49,261.72	97.17

Market Summary

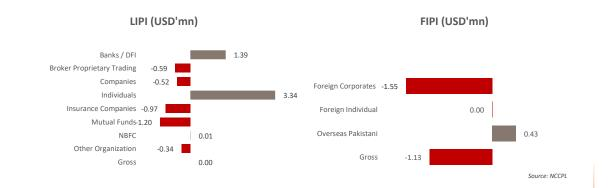
The stock market on Tuesday remained negative in majority part of the day and concluded the session in the red zone as SBP decided to keep the policy rate unchanged contrary to market expectations. The Benchmark KSE-100 index made an intra-day high and low at 114,486.19 (129.85 points) and 113,610.31 (-746.03 points) respectively while closed at 114,177.65 by losing 178.69 points. PKR in today's interbank appreciated by Rs 0.1154 against USD and closed at Rs279.9543. The value of shares traded during the day was Rs22.876 billion. Market capitalization stood at around Rs14.064 trillion. Overall, trading volumes for the day decreased to 318.24 million shares compared with Monday's tally of 324.18 million. SSGC was the volume leader with 26.4 million shares, gaining Rs1.58 to close at Rs37.03. It was followed by BOP with 22.1 million shares, gaining Rs0.04 to close at Rs13.16 and WTL with 18.1 million shares,losing Rs0.02 to close at Rs1.33.





Volume Leaders ('000) Gainers (PKR) Losers (PKR) PREMA 26,385 INKL GEMSPNL FECM -1.10 MACTER WTL AGIC 2.18 14.618 JSIL SILK IDSM BFAGRO PSO PIAHCLB 12,870 NRPXD IDRT SHNI 12.171 FCCL HUSI KSTMNC 12.034 MLCF TSMF PPL 10,010 PRET PGLC -1.05 PREMA PSO PKGF -7 01

Source: PSX



Abbasi and Company (Private) Limited

Source: PSX

PORTFOLIO INVESTMENTS (SECTOR WISE)



(USD' mn)

		Cement	Banks	Fertilizer	Food	E&P	ОМС	Power	Tech	Textile	Others	Gross
	Banks / DFI	1.09	0.05	-	-0.07	0.22	-0.02	-0.08	-0.01	-	0.20	1.39
	Broker Proprietary Trading	-0.27	-0.11	0.19	0.00	-0.67	0.27	-0.07	-0.15	-0.01	0.22	-0.60
	Companies	-0.03	0.25	0.03	-0.00	0.27	-0.67	-0.25	-0.04	0.00	-0.07	-0.52
LIPI	Individuals	-0.16	0.42	0.49	0.06	-0.25	1.88	0.52	0.56	0.03	-0.21	3.35
Portfolio	Insurance Companies	0.00	-0.02	-0.46	-0.01	0.01	-0.18	-0.00	0.00	0.00	-0.31	-0.97
	Mutual Funds	-0.62	0.07	-0.25	-0.03	0.68	-0.90	-0.03	-0.09	-0.04	0.01	-1.20
	NBFC	0.00	-	-	0.00	0.00	-	0.00	0.00	-	0.00	0.01
	Other Organization	-0.01	0.00	-0.04	0.01	-0.17	-0.03	0.00	-0.12	-	0.01	-0.34
	LIPI Total	0.02	0.66	-0.04	-0.04	0.10	0.35	0.10	0.16	-0.02	-0.16	1.13

(USD' mn)

			Cement	Banks	Fertilizer	Food	E&P	ОМС	Power	Tech	Textile	Others	Gross
		Foreign Corporates	-	-1.27	-0.01	-	-0.04	-	-0.01	-0.23	-	-0.00	-1.55
	FIPI Portfolio	Foreign Individual	-	-	-	-	-	-	-	0.00	-	-0.00	-0.00
		Overseas Pakistani	-0.02	0.61	0.05	0.04	-0.06	-0.35	-0.09	0.07	0.02	0.16	0.43
		Total	-0.02	-0.66	0.04	0.04	-0.10	-0.35	-0.10	-0.16	0.02	0.16	-1.13

Source: NCCPL

Abbasi and Company (Private) Limited

INSIDER TRANSACTIONS



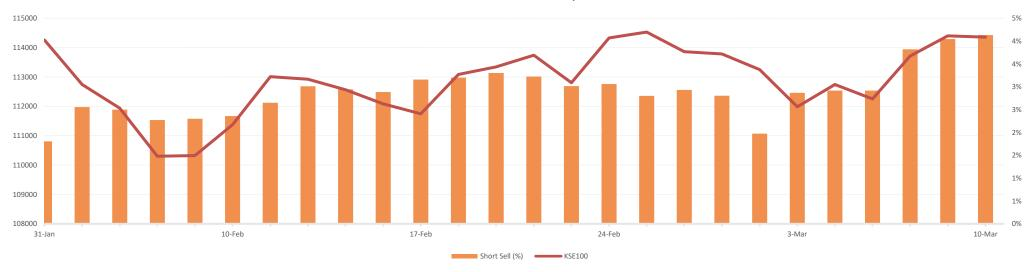
Sr. No.	Transaction Date	Symbol	Insider Name	Designation	Buy	Sell	Avg. Rate	Net Shares	Net Value
1	10/Mar/25	TRSM	Faisal Abdul Sattar Pakhali	Substantial Shareholder	214,457	-	4.14	214,457	887,852
2	10/Mar/25	CHAS	Rizwan Ullah Khan	Senior Management	15,000	-	67.00	15,000	1,005,000
3	10/Mar/25	TBL	Treet Corporation Limited	Substantial Shareholder	-	479,580	13.75	-479,580	-6,594,225
4	07/Mar/25	MCB	FARID AHMAD	Senior Management	100	-	292.59	100	29,259

Abbasi and Company (Private) Limited

FUTURES OPEN INTEREST



KSE-100 VS % Short Sell Of Total Open Interest



Monday, March 10, 2025

Top 10 Short Sold Scrips	Short Sell Volume ('000)	% Of Open Interest	% Of Free Float	Last Day Short Sell Vol. ('000)	Change (%)
NCPL-MAR	155	91.43%	0.08%	155	-
TOMCL-MARB	4,808	75.27%	6.48%	4,703	_
SNGP-MAR	668	26.05%	0.23%	679	-
GHNI-MAR	282	22.35%	1.89%	275	_
AIRLINK-MARB	1,180	18.17%	0.99%	1,176	0.3% ▲
SYM-MAR	1,160	16.87%	1.02%	1,142	1.5% ▲
GAL-MAR	428	15.88%	1.88%	353	21.4% ▲
POWER-MAR	838	15.45%	0.16%	41	_
DGKC-MAR	881	14.49%	0.45%	859	2.5% ▲
PIBTL-MAR	1,795	12.38%	0.22%	1,860	3.5% ▼

DISCLAIMER

This report has been prepared by Abbasi & Company (Private) Limited and is provided for information purposes only. Under no circumstances, this is to be used or considered as an offer to sell or solicitation of any offer to buy. While reasonable care has been taken to ensure that the information contained therein is not untrue or misleading at the time of publication, we make no representation as to its accuracy or completeness and it should not be relied upon as such. From time to time, Abbasi & Company (Private) Limited and or any of its officers or directors may, as permitted by applicable laws, have a position, or otherwise be interested in any transaction, in any securities directly or indirectly subject of this report. This report is provided only for the information of professional advisers who are expected to make their own investment decisions without undue reliance on this report. Investments in capital markets are subject to market risk and Abbasi & Company (Private) Limited accepts no responsibility whatsoever for any direct or indirect consequential loss arising from any use of this report or its contents. In particular, the report takes no account of the investment objectives, financial situation, and needs of investors, who should seek further professional advice or rely upon their own judgment and account of the investment objectives, financial situation, and needs of investors, who should seek further professional advice or rely upon their own judgment and account of the investment objectives, financial situation, and needs of investors, who should seek further professional advice or rely upon their own judgment and account of the investment objectives, financial situation, and needs of investors, who should seek further professional advice or rely upon their own judgment and account of the investment objectives, financial situation, and needs of investors, who should seek further professional advice or rely upon their own judgment and account of the investment objectives, financial situation,

VALIDITY OF THE PUBLICATION OR REPORT

The information may be subject to change without notice, its accuracy is not guaranteed, it may be incomplete or condensed and it may not contain all material information concerning the company, jurisdiction or financial instruments referred to in this report. The valuations, opinions, estimates, forecasts, ratings or risk assessments herein constitutes a judgment as of the date of this report and were based upon several estimates and assumptions and are inherently subject to significant uncertainties and contingencies. It can be expected that one or more of the estimates on which the valuations, opinions, estimates, forecasts, ratings or risk assessments were based will not materialize or will vary significantly from actual results. Therefore, the inclusion of the valuations, opinions, estimates, forecasts, ratings or risk assessments described herein is not to be relied upon as a representation and/or warranty by Abbasi & Company (Private) Limited and/or its other associated and affiliated companies, that:

- I. Such valuations, opinions, estimates, forecasts, ratings or risk assessments or their underlying assumptions will be achieved, and
- II. There is any assurance that future results or events will be consistent with any such valuations, opinions, estimates, forecasts, ratings or risk assessments stated therein

DEFINITION OF TERMS

TP	Target Price	DDM	Dividend Discount Model	FCF	Free Cash Flows
FCFE	Free Cash Flows to Equity	FCFF	Free Cash Flows to Firm	DCF	Discounted Cash Flows
PE	Price to Earnings Ratio	PB	Price to Book Ratio	BVPS	Book Value Per Share
EPS	Earnings Per Share	DPS	Dividend Per Share	ROE	Return of Equity
ROA	Return on Assets	SOTP	Sum of the Parts	JPB	Justified Price to Book

Ratings are updated to account for any development impacting the economy/sector/company, changes in analysts' assumptions or a combination of these factors.

VALUATION METHODOLOGY

To arrive at our Target Price, Abbasi & Company (Private) Limited uses different valuation methods which include:

- I. Discounted Cash Flow Model
- II. Dividend Discount Model
- III. Relative Valuation Model
- IV. Sum of Parts Valuation

PREPARED BY

Muhammad Umair Javed Phone: (+92) 42 38302028

Ext: 118

Email: umairjaved@abbasiandcompany.com

RESEARCH DEPARTMENT

6 - Shadman, Lahore Phone: (+92) 42 38302028; Ext: 116, 117 Email: research@abbasiandcompany.com

web: www.abbasiandcompany.com

HEAD OFFICE

6 - Shadman, Lahore Phone: (+92) 42 38302028

Email: support@abbasiandcompany.com web: www.abbasiandcompany.com